4071\=\text{C2D} 210-15









KOHLER KD15-440 DIESEL

KOHLER. Diesel











PEXO™

Stainless Steel Exoskeleton



JWPP™

Jetwave Italian Premium Pump



Centralised Control



AVPS™

Anti Vibration Protection System



MC™

Multi Configuration





 ϵ Registered Design ® 202215870

APPLICATIONS



Tradesmen



Construction/Earth Moving



Mine Sites



Hire & Rental





STANDOUT FEATURES



JW® UDOR® Premium Italian plunger pump running at 1450RPM, delivers more performance and longer life.



Industrial Kohler[™] KD15-440 series air cooled engine, with cyclonic air pre filter and twin fuel filtration for increased reliability.



Jetwave Safety System™ (JSS) thermal and safety valve to prevent overheating in excessive bypass and over pressurisation.




Zero line pressure brass adjustable unloader valve.



Battery isolator to prevent battery voltage loss, when not in use.



Emergency stop for increased operator safety.

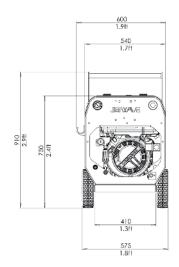


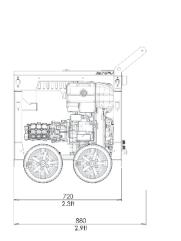












DIMENSIONS (MM)

TECHNICAL DATA 0:00	403/15 GSD 210-15		
Product Code	CW3000-15DG2		
Pressure / Flow Rate	3150 (210 BAR) / 15 L/PM (900 L/PH) / 4 GPM		
Max Water Inlet Temp	60°C/ 140°F		
Class (AS/NZS: 4223)	A (3,150 Bar/Litres)		
Usage Frequency	Professional: Daily Usage		
Nozzle Size	045		
Frame Structure	CNC modular galvanised steel chassis plus satin powder coat finish and stainless steel cover		
MOTOR FEATURES			
Faring / Dayson	K III MKDIF 440 FL 1 : 1/2 OL 1 / : 1 II) 10 ID / 441		

Kohler[™] **KD15-440** Electric Key Start (air cooled) 10HP / 441cc Engine / Power

Diesel / 3.4L / Low Oil Shutdown Fuel Type / Capacity / Protection

AM. **HYDRAULIC FEATURES**

Pump / Head / Pistons JW® UDOR® Premium Triplex Plunger / Brass (Nickle Plated) / Ceramic

Gearbox Drive / 1450RPM Motor Pump Coupling / Pump RPM

Unloader Valve Independent (Zero) - Adjustable (Panel Mounted)

Safety Valve Yes

DIMENSIONS & WEIGHT

Machine Dimensions / Weight 880mm(L) x 575mm(W) x 910mm(H) / 102KG (approx.)

WARRANTY(S) 🕢

Unit / Pump Warranty* 2 "... 2 Years

Engine Warranty* KOHLER. Diesel 3 Years

OPTIONAL ACCESSORIES OPTIONAL UPGRADES

30m Hose Reel	1060CMPL-HD30M	Engine Hour Meter	ACD-TACHO
JW Pro Turbo Head	JWA303-045	Centre Balanced Top Lift Kit	JWA551-D
21" Hammerhead FSC - Stainless Steel	JWA-FSC22-5.045	Forklift Pocket/Mounting Base	JWA-FLB
		Mine Specification Kit	G2DMINESPEC-A

Copyright © 2023 Jetwave® Group Pty Ltd. All Rights Reserved.

The manufacturer reserves the right to modify design features and technical facts without notice; due to our principals of continuous improvement.

*Coverage against defects in material and workmanship (refer to Jetwave's and component partners T&Cs).

V3.0 08/23

